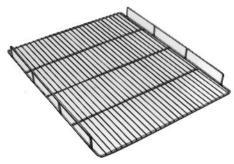

STAINLESS STEEL SMOKEHOUSE SHELVES

- Constructed of 18-8 Type 304 stainless steel.
- Sturdy construction with welds at every point where one rod crosses another rod.
- All burrs removed.
- Electropolished to a bright, smooth finish.
- Available in styles to fit smokehouse trees, cages or trucks.
- Many standard sizes available.
- Can be made to your specifications. Please specify length and width required as well as location, length and width of slots or cutouts.
- Single post style available with safety stop to help prevent shelf from sliding off tree.
- Shelves can be reinforced with support rods for heavier loads.

STAINLESS STEEL WIRE SHELVES



Stainless Steel Wire Shelf with Fence on two sides



Single Post Wire Style with Safety Stop
Helps prevent shelves from sliding off trees.


- Made to order.
- Frames and supports are made of 3/8" or 1/2" stainless steel rod.
- Top wires can be made of 1/8", 5/32", or 3/16" stainless steel rod, welded on 1/2", 3/4", 1" or 1-1/4" centers. Please specify.
- Can be supplied with a fence to help retain product.




G.F.Frank and Sons Inc.

STAINLESS STEEL MESH SHELVES


- Frames and supports are made of 3/8" round stainless steel rod.
- Mesh shelves made of 0.105" (12 gauge) or 0.125" (11 gauge) stainless steel rod, welded to form a 1" square mesh.
- Sizes available include 42"x42", 21"x42", 29-1/2"x42", 39-3/8"x42" and 30"x33". Other sizes available, please specify.



Mesh Style
To fit sausage trucks, cages and trees.




Mesh Style with Support Rod For heavier loads.



Single Post Mesh Style
To fit single post smokehouse trees,
also cages and trucks.



Stainless Steel Wire Shelf with fence to help retain product.



Double Post Mesh Style
To fit double post smokehouse trees,
cages and trucks.

CHILL AND SMOKE BASKETS/ACCESSORIES

- Reduce your labor costs by loading, cooking and chilling your product without rehandling or transferring.
- Open mesh design allows product to chill in less time.
- Baskets are open ended for faster loading and unloading.
- Ends of rods are deburred to reduce tearing of casing.
- When not in use, baskets will nest compactly on dollies.
- Structurally designed and welded to carry heavy loads.
- Shallow baskets can be stacked 10 high; deep baskets stacked 7 high.

SINGLE CHILL AND SMOKE BASKETS





| Item No. | Description | Overall Width | Length | Height | Access Opening Between Baskets | Weight |
|----------|--------------------------|------------------|---------|--------|-----------------------------------|-----------|
| 2650 | Stainless Single Shallow | 29-1/2" | 30-3/4" | 7-1/2" | 5-5/16" | 17.5 lbs. |
| 2651 | Stainless Single Deep | 29-1/2" | 30-3/4" | 9-1/2" | 7-7/16" | 18.5 lbs. |

STAINLESS INSERT FOR SINGLE DEEP BASKETS



- Doubles the capacity of the basket for small products.
- Used with deep style basket.

| Item No. | Description | Weight |
|----------|--|----------|
| 2623 | Stainless insert for single deep basket. | 6.9 lbs. |



G.F.Frank and Sons Inc.



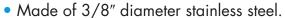
DOUBLE LENGTH CHILL AND SMOKE BASKETS



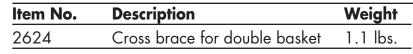
- All stainless steel construction with electropolished finish.
- Ends of rods are deburred to eliminate snagging.
- Double length eliminates tearing of casing when handling long products.
- Easily nested to conserve space when not in use.
- Shallow baskets can be stacked 10 high; deep baskets stacked 7 high.

| | Overall | | | Access Opening | | |
|----------|--------------------------|---------|---------|----------------|-----------------|-----------|
| Item No. | Description | Width | Length | Height | Between Baskets | Weight |
| 2652 | Stainless Double Shallow | 29-1/2" | 61-1/2" | 7-1/2" | 5-5/16" | 29.5 lbs. |
| 2653 | Stainless Double Deep | 29-1/2" | 61-1/2" | 9-1/2" | 7-7/16" | 31.0 lbs. |

STAINLESS STEEL CROSS-BRACE



• Used with double baskets to increase stacking capacity.





DOLLIES FOR CHILL AND SMOKE BASKETS

- Dollies are sturdily welded to carry heavy loads.
- Electropolished to a bright, smooth finish.
- Single dollies come complete with 6" caster wheels, 8" wheels also available.
- Double dollies come complete with 8" caster wheels, other sizes available.

STAINLESS SINGLE DOLLIES



Constructed of solid 3/8" round Type 304 stainless steel.



Constructed of 1-1/2" square stainless steel tubing.

STAINLESS TUBULAR DOUBLE DOLLIES



| Item No. | Description | Weight |
|----------|---|---------|
| 2680 | Stainless Rod Type Dolly, Single | 45 lbs. |
| 2682 | Stainless Tubular Type Dolly, Single | 50 lbs. |
| 2687 | Stainless Tubular Dolly for Double Length Baskets | 68 lbs. |
| 2688 | Stainless Tubular Dolly for 2 stacks of Single Length Baskets | 69 lbs. |




G.F.Frank and Sons Inc.



STAINLESS STEEL HAM PRESS SETS







Single Ham Press With Hook

Regular Spring

Fingerloop Spring

- All stainless steel wire screens and springs.
- Screens maintain pressure on product throughout cooking or smoking process.
- More smoke penetrates through the 1" opening in the crosswires which can reduce processing time.
- Available in two standard sizes, other sizes made to order upon request.
- Both the regular and fingerloop springs are 3-5/16" inside of hooks.
- Screens and springs are electropolished to a bright, smooth finish for easier cleaning.
- Hanging hook available on any size, please specify.

| Item No. | Description | Weight |
|----------|---|------------|
| 2621 | 12"x14" Ham Press with 4 Springs | 3.45 lbs. |
| 2625 | 12"x34" Ham Press with 8 Springs | 14.88 lbs. |
| 2630 | S.S. Springs, Regular, 3/4" Diameter | 0.10 lb. |
| 2631 | S.S. Springs, Fingerloop, 3/4" Diameter | 0.11 lb. |

ALL STAINLESS STEEL NESTING SMOKEHOUSE TRUCKS

- Open ended design for easy loading and space-saving nested storage.
- All Type 304 stainless steel construction.
- Heavy gauge tubular frame for added strength and minimum weight.
- Stations are notched and hold a standard 42" smokestick.
- Electropolished to a bright, smooth finish, all burrs and sharp edges removed.
- 8" wheels, two swivel and two rigid for easy maneuvering.
- 72" overall height, 46-1/2" overall length, 42" overall width.

| Item No. | Description | Weight |
|----------|------------------------------|------------------|
| 2612 | 4 Station, Nesting, 72" High | 165 lbs. |
| 2613 | 5 Station, Nesting, 72" High | 1 <i>77</i> lbs. |



ALL STAINLESS STEEL SMOKEHOUSE TREES

- All stainless steel heavy duty welded construction.
- Available with open ended or closed ended stations.
- Stations are adjustable with set screw secured collars that slide along with center rod.
- Electropolished to a bright, smooth finish, all burrs and sharp edges removed.
- To be used with our double trolley rollers, please specify type required.

DIMENSIONS


Length of Stations 32", 42" or 48"

Width of Stations 12"

Length of Center Rod 60" or 72"

Notches 3/4" wide, spaced 1-1/4" on center.

Other sizes and types of smokehouse trees available, please specify.









STAINLESS STEEL SMOKESTICKS

- All stainless steel 18-8 Type 304.
- Smooth with deburred edges.

"BELL" AND "U" SHAPED SMOKESTICKS



- Heavy gauge stainless steel.
- Highly polished and easy to clean.
- Strong to hold even heavy products like ham.
- Can be notched to easily maintain product spacing.

| Item No. | Description | Weight |
|----------|----------------------------|-----------|
| 2240 | "U" Shaped, 16 GA, 42" | 1.23 lbs. |
| 2240M | "U" Shaped, 16 GA, 39-1/4" | 1.14 lbs. |
| 2241 | "U" Shaped, 14 GA, 42" | 1.68 lbs. |
| 2242 | "Bell" Shaped, 18 GA, 42" | 1.25 lbs. |
| 2243 | "Bell" Shaped, 16 GA, 42" | 1.70 lbs. |

TUBULAR SMOKESTICKS



- Smooth, sanitary finish.
- Ends are flattened and welded.

| Item No. | Description | Weight |
|----------|---------------------------|-----------|
| 2231 | 3/4" Diameter, 16 GA, 42" | 1.57 lbs. |
| 2233 | 7/8" Diameter, 18 GA, 42" | 1.53 lbs. |
| 2230 | 1" Diameter, 18 GA, 42" | 1.70 lbs. |

SOLID STAINLESS STEEL RODS



- Bright, smooth finish.
- Ends are deburred.
- 42 standard length, other lengths available, please specify.

| Item No. | Description | Weight |
|----------|---------------------|-----------|
| 2210 | 3/8" Diameter, 42" | 1.31 lbs. |
| 2211 | 7/16" Diameter, 42" | 1.79 lbs. |
| 2212 | 1/2" Diameter, 42" | 2.34 lbs. |

STAINLESS STEEL LOAF BASKET



- Stainless steel welded wire construction.
- Sturdy design with 3/16" wire frame and skids, and 12 gauge wire mesh.
- 6 pound capacity.
- Inside dimensions at top 5" length, 10" width, 3-3/4" depth.

| Item No. | Description | Weight |
|----------|------------------|----------|
| 2640 | 6 pound capacity | 0.95 lb. |

STAINLESS STEEL HOSE RACK



- Attractive, practical hose rack, keeps up to 50' of 3/4" hose neatly coiled in place.
- Made of 1/2" diameter 18-8 Type 304 stainless steel.
- Furnished with anchors for masonry wall mounting.

| Item No. | Description | Weight |
|----------|---------------------------|-----------|
| 8053 | 10" w x11" h with anchors | 2.57 lbs. |



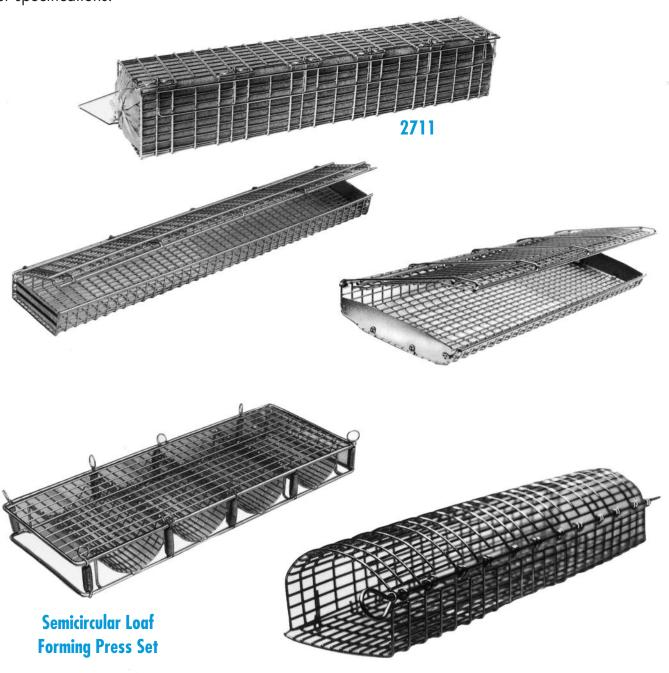




STAINLESS STEEL WIRE SAUSAGE CAGES

- All stainless steel wire sturdy one-piece construction.
- Designed for fast opening and closing to reduce handling time.
- Electropolished to a bright, smooth finish for easy cleaning.
- A variety of shapes available to meet your specifications.

| Item No. | Description | Weight |
|----------|-------------|-----------|
| 2710 | 4"x4"x14" | 1.70 lbs. |
| 2711 | 4"x4"x24" | 2.90 lbs. |



STAINLESS STEEL BACON HANGERS

- Stainless steel bacon hangers are doing an outstanding job of maintaining high standards of cleanliness, keeping cleaning costs down and packing standards up.
- Sturdy design constructed of 18-8 Type 304 stainless steel.
- Sharp, smooth points penetrate with the least amount of effort.
- Smooth, electropolished bright stainless steel is easy to clean.
- Triangular V-type hanging hook standard, round hook available.
- Many other styles made to order.

STYLE BH

- U-shaped prongs are of one piece, 4-weld construction.
- Frames and prongs are 5/32" diameter, hanging hook is 3/16" stainless steel rod.

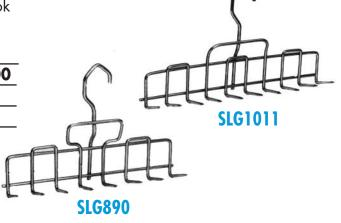
| Item No. | Prongs | Width | Weight/100 |
|----------|--------|--------|------------|
| BH880 | 8 | 8" | 32 lbs. |
| BH890 | 8 | 8-3/4" | 35 lbs. |



STYLE SLG

- Designed with hand grip for easier handling
- Hand grip and U-shaped prongs are of one piece,
 4-weld construction.
- Frames and prongs are 5/32" diameter, hanging hook is 3/16" stainless steel rod.

| Item No. | Prongs | Width | Weight/100 |
|----------|--------|---------|------------|
| SLG665 | 6 | 6-1/2" | 29 lbs. |
| SLG890 | 8 | 8-3/4" | 38 lbs. |
| SLG1011 | 10 | 11-1/2" | 45 lbs. |

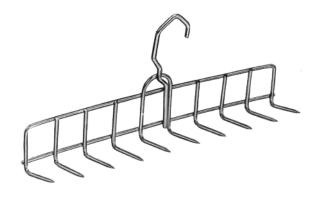








STYLE BH



• Frames and prongs are 5/32" diameter, hanging hook is 3/16" stainless steel rod.

| Item No. | Prongs | Width | Weight/100 |
|----------|--------|---------|------------|
| BH325 | 3 | 2-1/2" | 11 lbs. |
| BH435 | 4 | 3-1/2" | 20 lbs. |
| BH665 | 6 | 6-1/2" | 26 lbs. |
| BH880 | 8 | 8" | 32 lbs. |
| BH890 | 8 | 8-3/4" | 35 lbs. |
| BH1010 | 10 | 10-1/4" | 39 lbs. |
| BH1011 | 10 | 11-1/2" | 40 lbs. |
| BH1213 | 12 | 13-1/2" | 45 lbs. |
| BH1415 | 14 | 14-3/4" | 52 lbs. |

BACON HANGER STAND



- Stainless steel stand holds approximately 100 bacon hangers.
- Convenient handle for carrying or hanging above conveyor table or in wash cabinet.
- Width of base is 16".
- Overall height is 22-1/2".
- Other styles made to order.


| Item No. | Description | Weight |
|----------|---------------------|---------|
| 2001 | 100 hanger capacity | 12 lbs. |

STAINLESS STEEL HOOKS

STAINLESS STEEL STOCKINETTE HOOKS

- Designed to hold stockinette securely.
- Saves 4" of stockinette and reduces fastening time.
- Bright, smooth finish.

| Item No. | Description | Weight/100 |
|----------|--------------------------------|------------|
| 2010 | 3/16"x3-1/4" for 1" sticks | 5.3 lbs. |
| 2011 | 3/16"x3-1/2" for 1-1/4" sticks | 5.8 lbs. |
| 2012 | 3/16"x4" for 1-1/2" sticks | 6.2 lbs. |
| 2014 | 3/16"x5" for triangle sticks | 8.0 lbs. |
| 2018 | 1/4"x4-1/4" for 1-1/2" sticks | 12.4 lbs |



STAINLESS STEEL "S" HOOKS

- Solid 18-8 Type 304 stainless steel.
- Sharp, smooth points.
- Electropolished to a bright, smooth finish.

| Item No. | Description | Weight/100 |
|----------|-------------|------------|
| 2310 | 3/16"x4" | 7.0 lbs. |
| 2311 | 3/16"x6" | 8.0 lbs. |
| 2312 | 1/4"x4" | 12.0 lbs. |
| 2314 | 1/4"x6" | 15.0 lbs. |
| 2315 | 1/4″x8″ | 18.0 lbs. |
| 2316 | 5/16"x6" | 24.0 lbs. |
| 2317 | 5/16"x8" | 28.0 lbs. |
| 2318 | 3/8"x6" | 34.0 lbs. |
| 2319 | 3/8"x8" | 45.0 lbs. |
| 2320 | 3/8"x10" | 51.0 lbs. |
| 2321 | 1/2″x10″ | 92.0 lbs. |
| 2322 | 1/2″x12″ | 103.0 lbs. |









STAINLESS STEEL CALIFORNIA HOOKS



- Made of 18-8 Type 304 stainless steel.
- Sharp, smooth points penetrate with the least effort.
- Available in single eye or three ring.
- Electropolished to a bright, smooth finish.

| Item No. | Description | Weight/100 |
|----------|-------------------------|------------|
| 3310 | 1/4"x7-1/4" Single Eye | 16 lbs. |
| 3311 | 5/16"x7-1/4" Single Eye | 24 lbs. |
| 3312 | 1/4"x7-1/4" Three Ring | 22 lbs. |
| 3314 | 5/16"x7-1/4" Three Ring | 35 lbs. |

STAINLESS STEEL SKIRT HOOKS



- Available in either sharp or blunt ends.
- Electropolished to a bright, smooth finish.
- Other sizes and shapes available.

| Item No. | Description | Weight/100 |
|----------|-------------|------------|
| 2410 | 1/4″x9″ | 18 lbs. |
| 2411 | 1/4″×13″ | 24 lbs. |

STAINLESS STEEL FLANK SPREADER



- Made of 18-8 Type 304 stainless steel.
- Electropolished to a bright, smooth finish.

| Item No. | Description | Weight/100 |
|----------|--------------|------------|
| 2610 | 1/4″x11-1/4″ | 18 lbs. |

STAINLESS STEEL PINS

STAINLESS STEEL SHROUD PINS

- Strong, one piece construction.
- Sharp, smooth points.
- Smooth welded eye.
- Item No. 2112 for use with magnetic sweeper.



| Item No. | Description | Weight/100 |
|----------|---------------------------|------------|
| 2110 | 1/8"x4-1/2" Non-Magnetic | 24 lbs. |
| 2111 | 5/32"x4-3/4" Non-Magnetic | 37 lbs. |
| 2112 | 5/32"x4-3/4" Magnetic | 36 lbs. |

STAINLESS STEEL SKEWER PINS



- Solid 18-8 Type 304 stainless steel.
- Sharp, smooth points.
- Round eye is 1/2" inside diameter.

| Item No. | Description | Weight/100 |
|----------|-------------|------------|
| 3110 | 1/8″x8″ | 3.1 lbs. |
| 3111 | 1/8″x10″ | 3.8 lbs. |
| 3112 | 1/8″x12″ | 4.5 lbs. |

STAINLESS STEEL NECK PINS



- Sharp, smooth points.
- Available in magnetic stainless for quick pick-up with magnetic sweeper.


| i i i i i i i i i i i i i i i i i i i | tem No. | Description | |
|---------------------------------------|--------------|-------------|------------|
| Magnetic | Non-Magnetic | | Weight/100 |
| 2510 | 2530 | 1/4"x8" | 14.0 lbs. |
| 2511 | 2531 | 1/4"x10" | 17.0 lbs. |
| 2520 | 2532 | 1/4"x12" | 19.0 lbs. |
| 2521 | 2533 | 1/4″x14″ | 22.0 lbs. |



G.F.Frank and Sons Inc.



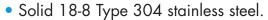
STAINLESS STEEL CAR HOOKS



- Designed to fit standard 2" round bar or pipe.
- Made of 18-8 Type 304 stainless steel.
- Sharp, smooth points.
- Electropolished to a bright, smooth finish.
- Car hooks can also be made to your specifications.

| Item No. | Description | Weight/100 |
|----------|-------------|------------|
| 4610 | 3/8"x8" | 45 lbs. |
| 4611 | 3/8"x24" | 95 lbs. |
| 4630 | 1/2″x8″ | 80 lbs. |
| 4631 | 1/2″x24″ | 168 lbs. |

STAINLESS STEEL RAIL AND BAR HOOKS



- Sharp, smooth points.
- Bright, smooth finish.



| Item No. | Description | Weight/100 |
|----------|-----------------|------------|
| 2810 | 1/4″x3″x1/4″ | 10 lbs. |
| 2811 | 1/4"x3"x3/8" | 10 lbs. |
| 2812 | 1/4"x3"x1/2" | 10 lbs. |
| 2813 | 1/4"x3"x3/4" | 10 lbs. |
| 2814 | 5/16"x4"x3/8" | 19 lbs. |
| 2815 | 5/16"x4"x1/2" | 19 lbs. |
| 2816 | 5/16"x4"x1-3/4" | 22 lbs. |
| 2817 | 5/16"x4"x2" | 22 lbs. |
| 2822 | 3/8"x4"x1/4" | 26 lbs. |
| 2818 | 3/8"x4"x3/8" | 27 lbs. |
| 2819 | 3/8"x4"x1/2" | 27 lbs. |
| 2820 | 3/8"x4"x1-3/4" | 32 lbs. |
| 2821 | 3/8"x4"x2" | 32 lbs. |

STAINLESS STEEL BONING HOOKS

ALUMINUM HANDLE BONING HOOK

- Solid hexagon aluminum handle helps reduce slippage.
- Stainless steel hook securely riveted to solid aluminum handle to prevent twisting and turning.
- Sharp, smooth point penetrates with the least amount of effort.
- Shank of hook is flattened to reduce pressure on fingers.



| Item No. | Diameter | Shank Length | Overall Length | Weight/100 |
|----------|----------|--------------|----------------|------------|
| 2911 | 1/4" | 4" | 5" | 36 lbs. |
| 2914 | 5/16" | 4" | 5" | 41 lbs. |

ALL STAINLESS STEEL BONING HOOK

- Stainless steel contoured handle.
- Shank of the hook is welded solidly to the handle.
- Stainless steel hook is heat treated to a spring temper.
- All magnetic stainless construction for ease of detection by metal detectors
- Sharp, smooth point penetrates with the least amount of effort.
- Electropolished to a bright, smooth finish.
- Shank of hook is flattened to reduce pressure on fingers.




| Item No. | Diameter | Shank Length | Overall Length | Weight/100 |
|----------|----------|---------------------|-----------------------|------------|
| 2921 | 1/4" | 4" | 5-1/2" | 32 lbs. |



G.F.Frank and Sons Inc.



OPEN GRIP BONING HOOK



- Eliminates soreness between fingers and breakage of wire mesh gloves.
- Stainless steel hook is heat treated to a spring temper.
- Orange plastic handle.

| Item No. | Diam. | Hook Length Under Handle | Overall Length | Weight/100 |
|----------|-------|-----------------------------|-------------------|------------|
| 2941 | 1/4" | 4" | 5-1/4" | 39 lbs. |

INSPECTION/UTILITY HOOK



- In-line handle contoured for a more secure grip.
- Handle is securely cast to the shank of the hook.
- Hook has sharp, smooth point.
- Electropolished to a bright, smooth finish.
- 3/16" diameter shank, 10-1/2" overall length.

| Item No. | Description |
|----------|-----------------------|
| 2990 | Aluminum Handle |
| 2994 | Orange Plastic Handle |
| 2995 | White Plastic Handle |

DRIVER'S HAND HOOK



- Stainless tubular handle.
- All welded construction.

| Item No. | Description | Weight |
|----------|-----------------------|----------|
| 2992 | 3/8" diameter hook, | 0.76 lb. |
| | 1" diameter handle x | |
| | 5", 8" overall length | |

STAINLESS STEEL SELECTING HOOKS

ALUMINUM "T" HANDLE SELECTING HOOK

- Solid hexagon aluminum handle helps reduce slippage.
- Stainless steel hook securely riveted to solid aluminum handle to prevent twisting and turning.
- Sharp, smooth point penetrates with the least amount of effort.

| | | Chamba | Orranall | |
|----------|-------|---------|----------------|-----------|
| | | Shank | Overall | |
| Item No. | Diam. | Length | Length | Weight |
| 3002 | 1/4" | 6-3/4" | <i>7</i> -1/2″ | 0.39 lb. |
| 3004 | 1/4" | 11-1/4" | 12" | 0.46 lb. |
| 3006 | 1/4" | 13-1/4" | 14" | 0.48 lb. |
| 3010 | 1/4" | 9" | 10" | 0.43 lb. |
| 3011 | 1/4" | 18" | 19" | 0.53 lb. |
| 3012 | 1/4" | 24" | 25" | 0.60 lb. |
| 3013 | 1/4" | 36" | 37" | 0.73 lb. |
| 3014 | 5/16" | 6-3/4" | <i>7</i> -1/2" | 0.47 lb. |
| 3015 | 5/16" | 9" | 10" | 0.51 lb. |
| 3016 | 5/16" | 18" | 19" | 0.70 lb. |
| 3017 | 5/16" | 24" | 25" | 0.84 lb. |
| 3018 | 5/16" | 36" | 37" | 1.08 lbs. |
| 3019 | 3/8" | 36" | 37" | 1.70 lbs. |
| 3020 | 1/2" | 36" | 37" | 2.50 lbs. |



IN-LINE ALUMINUM HANDLE SELECTING HOOK

- Aluminum cast handle with grooves for more secure gripping.
- Handle is securely cast to the shank of the hook.
- Sharp, smooth point penetrates with the least amount of effort.
- Electropolished to a bright, smooth finish.

| | | Shank | Overall | |
|----------|-------|--------|---------|----------|
| Item No. | Diam. | Length | Length | Weight |
| 2980 | 5/16" | 4-1/2" | 9-1/2" | 0.57 lb. |
| 2981 | 5/16" | 8" | 13" | 0.63 lb. |
| 2982 | 5/16" | 12" | 17" | 0.73 lb. |
| 2983 | 5/16" | 16" | 21" | 0.81 lb. |
| 2984 | 5/16" | 20" | 25" | 0.90 lb. |









DENVER RIBBING KNIFE BLADES



Standard Blade 8063




Contoured Blade 8064

- Made of high alloy heat treated knife steel.
- Fits standard 14-/4 handle.
- Contoured blade has special contour and angle for most efficient cutting.
- Sharp edge for accurate cutting.

| Item No. | Description | Weight |
|----------|--------------------------------|----------|
| 8063 | Standard Replacement Blade | 0.33 lb. |
| 8064 | Contoured Replacement Blade | 0.33 lb. |
| 8065 | Center Bowed Replacement Blade | 0.33 lb. |

WEASAND ROD



- All stainless steel.
- Shank is solidly welded to the handle.

| Item No. | Description | Weight |
|----------|---------------------|-----------|
| 8055 | 5/16" shank, | 1.20 lbs. |
| | 1" diameter handle, | |
| | 24" overall length | |

TAIL PULLER



- All stainless steel.
- Sturdy construction for heavy duty, continuous use.


| Item No. | Description | Weight |
|----------|----------------------------|-----------|
| 8056 | All stainless construction | 1.74 lbs. |

STAINLESS STEEL TROLLEY HOOKS

- Made of Type 304 stainless steel.
- Sharp, smooth tapered points for easy penetration.
- Electropolished to a bright, smooth finish.
- Trolley hooks can be supplied with or without trolley rollers.

SINGLE TROLLEY HOOKS

| Item No. | Description | Weight |
|----------|-------------|-----------|
| 3706 | 3/8"x6" | .36 lb. |
| 3707 | 3/8"x7" | .39 lb. |
| 3712 | 3/8"x12" | .55 lb. |
| 3718 | 3/8″x18″ | .73 lb. |
| 3724 | 3/8"x24" | .92 lb. |
| 3730 | 3/8"x30" | 1.11 lbs. |
| 3736 | 3/8"x36" | 1.30 lbs. |
| 3806 | 7/16"x6" | .48 lb. |
| 3807 | 7/16"x7" | .52 lb. |
| 3812 | 7/16″x12″ | .75 lb. |
| 3818 | 7/16"x18" | 1.00 lbs. |
| 3824 | 7/16"x24" | 1.25 lbs. |
| 3830 | 7/16"x30" | 1.50 lbs. |
| 3836 | 7/16"x36" | 1.75 lbs. |
| 3906 | 1/2″x6″ | .62 lb. |
| 3907 | 1/2″x7″ | .67 lb. |
| 3912 | 1/2"x12" | .95 lb. |
| 3918 | 1/2″x18″ | 1.29 lbs. |
| 3924 | 1/2"x24" | 1.62 lbs. |
| 3930 | 1/2"x30" | 1.95 lbs. |
| 3936 | 1/2″x36″ | 2.29 lbs. |
| 4006 | 5/8"x6" | 1.01 lbs. |
| 4007 | 5/8"x7" | 1.10 lbs. |
| 4012 | 5/8″x12″ | 1.53 lbs. |
| 4018 | 5/8″x18″ | 2.05 lbs. |
| 4024 | 5/8"x24" | 2.57 lbs. |
| 4030 | 5/8"x30" | 3.10 lbs. |
| 4036 | 5/8"x36" | 3.62 lbs. |







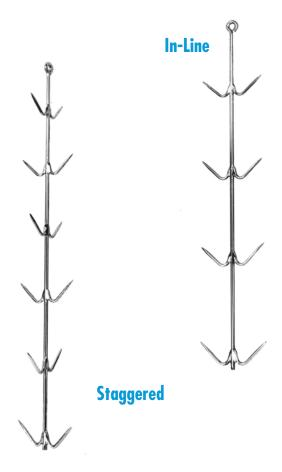


DOUBLE TROLLEY HOOKS



| Item No. | Description | Weight |
|----------|----------------------|-----------|
| 4110 | 3/8"x6" (Sheep Hook) | .59 lb. |
| 4112 | 1/2"x6" (Sheep Hook) | 1.03 lbs. |
| 4212 | 3/8″x12″ | .68 lb. |
| 4218 | 3/8″x18″ | .86 lb. |
| 4224 | 3/8″x24″ | 1.05 lbs. |
| 4236 | 3/8″x36″ | 1.43 lbs. |
| 4312 | 7/16″x12″ | .94 lb. |
| 4318 | 7/16″x18″ | 1.19 lbs. |
| 4324 | 7/16″x24″ | 1.44 lbs. |
| 4336 | 7/16″x36″ | 1.94 lbs. |
| 4412 | 1/2″x12″ | 1.20 lbs. |
| 4418 | 1/2″x18″ | 1.54 lbs. |
| 4424 | 1/2″x24″ | 1.87 lbs. |
| 4436 | 1/2″x36″ | 2.54 lbs. |

STAINLESS STEEL FRESH MEAT TREES




- Sturdy Type 304 stainless steel rod construction.
- Center rod is 1/2" diameter, hooks are 3/8" diameter.
- Hooks have sharp points and long taper for easy penetration.
- Available in both in-line and staggered hook arrangement.
- Electropolished to a bright, smooth finish.

| Item No. | Description | Weight | |
|-----------|---------------|----------|--|
| In-Line | - | _ | |
| 3410 | 4 Hooks, 22" | 1.9 lbs. | |
| 3411 | 6 Hooks, 36″ | 2.9 lbs. | |
| 3412 | 8 Hooks, 42″ | 3.5 lbs. | |
| 3414 | 10 Hooks, 45″ | 3.9 lbs. | |
| 3415 | 12 Hooks, 48″ | 4.4 lbs. | |
| Staggered | | | |
| 3450 | 4 Hooks, 22" | 1.9 lbs. | |
| 3451 | 6 Hooks, 36″ | 2.9 lbs. | |
| 3452 | 8 Hooks, 42″ | 3.5 lbs. | |
| 3453 | 10 Hooks, 45″ | 3.9 lbs. | |
| 3454 | 12 Hooks, 48″ | 4.4 lbs. | |

STAINLESS STEEL HOG GAMBRELS

- Stainless steel hog gambrels made of solid 18-8 Type 304 stainless steel.
- Electropolished to a bright, smooth finish.
- Can be supplied with or without trolley rollers attached.
- Style A has welded center reinforcement.
- Style B for use with hog gambrel hook.
- Stainless steel flat bar style with loop made of solid stainless steel bar.
- Hog gambrels can be made to meet your specifications.

| Item No. | Description | Weight Ea. | | | | |
|----------|------------------------------|----------------|--|--|--|--|
| 4710 | Style A Stainless | 2.39 lbs. | | | | |
| | 5/8"x21-1/2" | | | | | |
| 4711 | Style A Stainless | 3.41 lbs | | | | |
| | 3/4"x21-1/2" | | | | | |
| 4712 | Stainless 5/8x23 | 3.05 lbs. | | | | |
| 4713 | Stainless Flat Bar | 3 lbs. | | | | |
| | 3/8"x1-1/4" | | | | | |
| 4714 | Stainless Flat Bar | 3.40 lbs. | | | | |
| | 3/8"x1-1/2"x21-1/2" | | | | | |
| 4715 | Stainless Flat Bar | 3.5 lbs. | | | | |
| | 3/8"x1-1/2"x21-1/2" (m | nade to order) | | | | |
| 4720 | Style B Stainless | 1.96 lbs. | | | | |
| | 5/8"x21-1/2" (made to order) | | | | | |
| 4721 | Style B Stainless | 2.90 lbs. | | | | |
| | 3/4"x21-1/2" (made to order) | | | | | |









Item No. 4720, 4721







HOG GAMBREL HOOKS



- Made of 1/2" round stock.
- Hooks spaced 5-1/4" on center.
- Can be attached to trolleys.

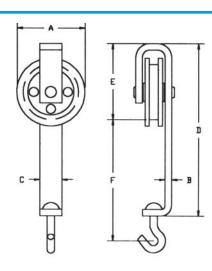
| Item No. | Description | Weight ea. |
|----------|-----------------------|------------|
| 4810 | Stainless 1/2"x5-5/8" | 1.14 lbs. |
| | 5-1/4" Centers | |
| 4817 | Black 1/2"x5-5/8" | 1.11 lbs |
| | 5-1/4" Centers | |
| 4818 | Black 1/2"x7" | 1.19 lbs. |
| | 5-1/4" Centers | |

ALL STAINLESS STEEL TROLLEYS

- Made of 18-8 Type 304 stainless steel.
- Stainless steel wheels have deep grooves that can be used on 3/8" or 1/2" tracks.
- Wheel flanges are smooth and rounded to prevent track climbing at curves and switches.
- Trolleys are supplied with graphite bearings. Roller bearing inserts with zerk grease fittings also available. (Please specify when ordering).
- Weight of trolley can be made to a tolerance of plus or minus 2 ounces of a specific weight.
- Trolleys are supplied with swivels and can have hooks, gambrels or trees attached.
- Electropolished to a bright, smooth finish.

STAINLESS STEEL SINGLE TROLLEYS






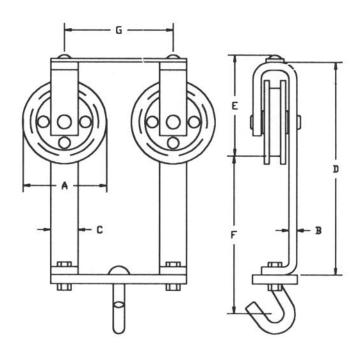
| Item No. | Description | | | | | | | | | | | |
|----------|-------------------|---------------|-----------------|---------------------------------------|---------------------------------------|-------------------|-----------|--|--|--|--|--|
| | Wheel Diameter | Frame Size | Frame Length | Top of rail to top of frame/bar | Top of rail to center of swivel | Approx. Weight | Capacity | | | | | |
| | Α | ВС | D | E | F | | | | | | | |
| Single | | | | | | | | | | | | |
| 7115 | 3-7/8" | 3/8″x1-1/2″ | 10-1/4" | 4-1/2" | 7-1/2" | 4 lbs. 14 oz. | 500 lbs. | | | | | |
| 7125 | 4-5/8" | 3/8"x1-1/2" | 11-1/2" | 5-1/4" | 8" | 5 lbs. 11 oz. | 700 lbs. | | | | | |
| 7127 | 4-5/8" | 3/8"x2" | 11-1/2" | 5-1/4" | 8" | 6 lbs. 13 oz. | 900 lbs. | | | | | |
| 7134 | 4-5/8" | 1/2"x2" | 11-1/2" | 5-1/4" | 8" | 7 lbs. 14 oz. | 1200 lbs. | | | | | |





STAINLESS STEEL DOUBLE TROLLEYS





- Trolleys can be made to your specifications.
- Supplied with 5/8" diameter swivel hook.
- Wheels are supplied with graphite bushings.

| Item No. | Description | | | | | | | | | | |
|----------|-------------------|---------------|-----------------|---------------------------------------|---------------------------------------|-------------------|-----------|--|--|--|--|
| | Wheel Diameter | Frame Size | Frame Length | Top of rail to top of frame/bar | Top of rail to center of swivel | Approx. Weight | Capacity | | | | |
| | Α | В С | D | E | F | • | | | | | |
| Double | | | | | | | | | | | |
| 7118 | 3-7/8" | 3/8″x1-1/2″ | 10-1/4" | 4-3/4" | 7-7/8" | 13 lbs. 1 oz. | 1000 lbs. | | | | |
| 7128 | 4-5/8" | 3/8″x1-1/2″ | 11-1/2" | 5-1/2" | 8-3/8" | 14 lbs. 10 oz. | 1200 lbs. | | | | |
| 7130 | 4-5/8" | 3/8"x2" | 11-1/2" | 5-1/2" | 8-3/8" | 16 lbs. 10 oz. | 1800 lbs. | | | | |

STAINLESS STEEL DOUBLE TROLLEY ROLLERS WITH ROLLER AND BALL BEARING WHEELS



- Stainless steel 4" diameter roller bearing or ball bearing wheel for ease of rolling heavy loads.
- Wheels are heat treated to a high hardness for long wear.
- Rollers and balls are held separate in a cage to reduce friction.
- Suitable for brine chill installations.
- Axle can be supplied with oil or grease hole.
- Wheel flanges are smooth and rounded to prevent track climbing.
- Frames made of solid 18-8 Type 304 stainless steel.
- Standard swivel is 5/8", 3/4" also available.
- Electropolished to a bright, smooth finish.

| Item N | lo. | Description | | | | | | | |
|--------|----------------|---------------|---------------|----------------|-----------------|---------------------------------------|---------------------------------------|-------------------|-----------|
| | Wheel Type | Wheel Dia. | Frame Size | • | Frame Length | Top of rail to top of frame/bar | Top of rail to center of swivel | Approx. Weight | Capacity |
| | | Α | В | С | D | E | F | | |
| Double | е | | | | | | | | |
| 7135 | Ball Bearing | 4" | 3/8"> | (1-1/2" | 11-1/2" | 5-1/8" | 8-3/4" | 15 lbs. 5 oz. | 1200 lbs. |
| 7138 | Roller Bearing | 4" | 3/8"> | (1-1/2" | 11-1/2" | 5-1/8" | 8-3/4" | 15 lbs. 10 oz. | 1200 lbs. |
| 7136 | Roller Bearing | 4" | 3/8"> | < 2″ | 11-1/2" | 5-1/8" | 8-3/4" | 18 lbs. | 1800 lbs. |
| 7140 | Roller Bearing | 4" | 1/2"> | κ2" | 11-1/2" | 5-1/8" | 8-3/4" | 20 lbs. | 2500 lbs. |

Other frame sizes available on request. Please call.



G.F.Frank and Sons Inc.



STAINLESS STEEL EXTENSION ROD



• Made of solid 18-8 Type 304 stainless steel.

| Item No. | Description | Weight | | |
|----------|-------------|-----------|--|--|
| 7006 | 1/2″x6″ | .56 lb. | | |
| 7012 | 1/2"x12" | .89 lb. | | |
| 7024 | 1/2"x24" | 1.56 lbs. | | |
| 7036 | 1/2″x36″ | 2.23 lbs. | | |
| 7048 | 1/2"x48" | 2.80 lbs. | | |

Other sizes available.

STAINLESS STEEL TROLLEY STORAGE RING WITH SAFETY LOOP



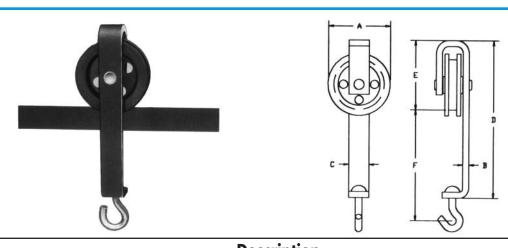
- Safety loop helps keep load from shifting off center.
- Made of 1/2" round 18-8 Type 304 stainless steel, 12" diameter.
- Center rod for added strength and capacity.

| Item No. | Description | Weight |
|----------|------------------------|-----------|
| 4910 | 1/2"x12" with crossbar | 2.84 lbs. |
| | and safety loop. | |

BLACK AND GALVANIZED TROLLEY ROLLERS

- Smooth rolling trolley wheels of quality cast iron.
- Precision cast groove fits 3/8" or 1/2" tracking.
- Wheel flanges are designed to prevent track climbing at curves and switches.
- Trolleys are supplied with swivels and can have hooks, gambrels or trees attached.
- Standard wheel is plain bore with oil hole. Other options available include graphite bearings, oilite bearings, roller bearings and zerk grease fittings.

SINGLE TROLLEYS



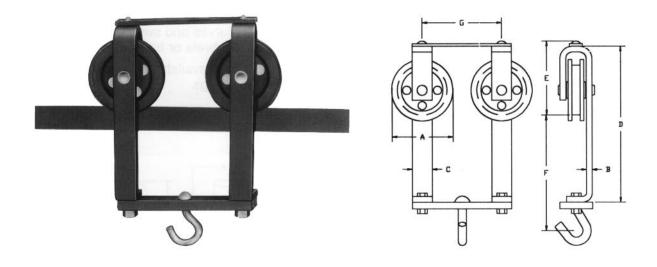
| Item N | No. | | | | | | | |
|--------|--------------|---------------|----------------------|----------------------|--|---------------------------------------|-------------------|-----------|
| | | Wheel Dia. | Frame Size B C | Frame Length D | Top of rail to top of frame/bar E | Top of rail to center of swivel | Approx. Weight | Capacity |
| Single | ; | | | | | | | |
| 7210 | Galvanized | 3-7/8" | 5/16"x1-1/4" | 10-1/4" | 4-1/2" | 7-1/2" | 4.18 lbs. | 300 lbs. |
| 7211 | Black | 3-7/8" | 5/16"x1-1/4" | 10-1/4" | 4-1/2" | 7-1/2" | 4.08 lbs. | 300 lbs. |
| 7212 | Galvanized | 3-7/8" | 3/8″x1-1/4″ | 10-1/4" | 4-1/2" | 7-1/2" | 4.50 lbs. | 400 lbs. |
| 7214 | Black | 3-7/8" | 3/8″x1-1/4″ | 10-1/4" | 4-1/2" | 7-1/2" | 4.40 lbs. | 400 lbs. |
| 7215 | Galvanized | 3-7/8" | 3/8"x1-1/2" | 10-1/4" | 4-1/2" | 7-1/2" | 4.93 lbs. | 700 lbs. |
| 7216 | Black | 3-7/8" | 3/8"x1-1/2" | 10-1/4" | 4-1/2" | 7-1/2" | 4.83 lbs. | 700 lbs. |
| 7315 | Galvanized | 4-5/8" | 3/8"x1-1/2" | 11-1/2" | 5-1/4" | 8" | 5.99 lbs. | 700 lbs. |
| 7316 | Black | 4-5/8" | 3/8"x1-1/2" | 11-1/2" | 5-1/4" | 8" | 5.89 lbs. | 700 lbs. |
| 7317 | Galvanized | 4-5/8" | 3/8"x1-3/4" | 11-1/2" | 5-1/4" | 8" | 6.40 lbs. | 900 lbs. |
| 7318 | Black | 4-5/8" | 3/8"x1-3/4" | 11-1/2" | 5-1/4" | 8" | 6.40 lbs. | 900 lbs. |
| 7321 | Heat Treated | 4-5/8" | 3/8"x1-3/4" | 11-1/2" | 5-1/4" | 8" | 6.40 lbs. | 2200 lbs. |
| | | | | | | | | |







BLACK AND GALVANIZED DOUBLE TROLLEYS




| Item N | No. | | | | | | | | |
|--------------|--------------|---------------|--------------------|--------|----------------------|--|---------------------------------------|-------------------|-----------|
| | | Wheel Dia. | Frame Size B | C | Frame Length D | Top of rail to top of frame/bar E | Top of rail to center of swivel | Approx. Weight | Capacity |
| Doubl | е | | | | | | | | |
| 7412 | Galvanized | 3-7/8" | 3/8″x | 1-1/4" | 10-1/4" | 4-3/4" | 7-7/8" | 12.25 lbs. | 600 lbs. |
| 7414 | Black | 3-7/8" | 3/8″x | 1-1/4" | 10-1/4" | 4-3/4" | 7-7/8" | 12.05 lbs. | 600 lbs. |
| 7415 | Galvanized | 3-7/8" | 3/8″x | 1-1/2" | 10-1/4" | 4-3/4" | 7-7/8" | 13.11 lbs. | 1000 lbs. |
| 7416 | Black | 3-7/8" | 3/8″x | 1-1/2" | 10-1/4" | 4-3/4" | 7-7/8" | 12.91 lbs. | 1000 lbs. |
| 7515 | Galvanized | 4-5/8" | 3/8″x | 1-1/2" | 11-1/2" | 5-1/2" | 8-3/8" | 15.23 lbs. | 1000 lbs. |
| <i>7</i> 516 | Black | 4-5/8 | 3/8″x | 1-1/2" | 11-1/2" | 5-1/2" | 8-3/8" | 15.03 lbs. | 1000 lbs. |
| <i>7517</i> | Galvanized | 4-5/8" | 3/8″x | 1-3/4″ | 11-1/2" | 5-1/2" | 8-3/8" | 16.05 lbs. | 1200 lbs. |
| 7518 | Black | 4-5/8" | 3/8″x | 1-3/4″ | 11-1/2" | 5-1/2" | 8-3/8" | 15.85 lbs. | 1200 lbs. |
| 7521 | Heat Treated | 4-5/8" | 3/8″x | 1-3/4" | 11-1/2" | 5-1/2" | 8-3/8" | 15.85 lbs. | 1800 lbs. |

Trolleys can be made to your specifications, please call.

STAINLESS STEEL TROLLEY WHEELS

- Wheels have deep grooves for 3/8" or 1/2" tracks.
- Wheel flanges are smooth and rounded to prevent track climbing at curves and switches.
- Suitable for brine chill installations.
- Electropolished to a bright, smooth finish.
- 1/2" bore, other bores available, please specify.

STAINLESS STEEL ROLLER BEARING WHEEL



- Designed for use with heavier loads, especially brine chill conditions.
- All stainless heat treated construction.
- Specially designed cage separates rollers, reducing friction for longer life.
- Open type construction for easy washout.
- Stainless axle drilled for oil or grease lubrication.

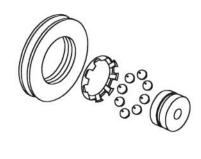


G.F.Frank and Sons Inc.



STAINLESS STEEL BALL BEARING WHEEL





- All stainless heat treated construction.
- Cage separates balls for reduced friction and longer life.
- Open type construction for easy washout and lubrication.
- Uses any standard axle. (Purchased separately)
 Please specify type of axle required.
- Also available in black (Item No. 7841).

STAINLESS STEEL WHEELS



7834

- Made of 18-8 Type 304 stainless steel.
- Graphite plastic bushing standard.
- Furnished complete with oil hole. Available with zerk grease fitting, can also be used with oiler or zerk fitted axles (Please specify).
- Also available with needle bearings and zerk fittings.

| Item No. | Description | Weight |
|----------|--|-----------|
| 7845 | Stainless 4" Roller Bearing Wheel (2.75 lbs. without axle and nut) | 2.84 lbs. |
| 7838 | Stainless 4" Ball Bearing Wheel | 2.60 lbs. |
| 7830 | Stainless 3-7/8" Wheel, | 2.00 lbs. |
| | Graphite Bushing | |
| 7834 | Stainless 4-3/4" Wheel, | 2.40 lbs. |
| | Graphite Bushing | |

BLACK AND GALVANIZED TROLLEY WHEELS



Style A



Style C

- Smooth rolling trolley wheels of quality cast iron.
- Precision cast groove fits 3/8" or 1/2" tracking.
- Wheel flanges are designed to prevent track climbing at curves and switches.
- Furnished complete with oil hole.

| Item No. | Style | Description | Approx. Weight Ea. |
|----------|-------|--------------------|-----------------------|
| 7810 | Α | Galvanized, 3-7/8" | 2.10 lbs. |
| 7811 | Α | Black, 3-7/8" | 2.00 lbs. |
| 7812 | С | Galvanized, 4-5/8" | 2.75 lbs. |
| 7818 | С | Black, 4-5/8" | 2.88 lbs. |
| 7820 | С | Black, 4-5/8" | 2.75 lbs. |

BALL BEARING WHEEL

- All heat treated steel construction.
- Designed for ease of rolling heavy smokehouse cages and trees.
- Cage separates balls for easy washout and lubrication.
- Open type construction for easy washout and lubrication.
- Uses standard 1/2" axle.
- Also available in stainless (Item No. 7838).

| Item No. | Description | Weight Ea. |
|----------|------------------------|------------|
| 7841 | Black, 4" Ball Bearing | 2.60 lbs. |





G.F.Frank and Sons Inc.



STAINLESS STEEL LIVER HANGING TRUCKS

STATIONARY HOOK LIVER HANGING TRUCK

- Sturdy all stainless steel construction with stationary hooks.
- Stainless steel 5/16" diameter hooks are welded in place, 103 hooks total.
- Hooks are staggered for maximum loading capacity.
- Base constructed of 3" heavy duty formed channel and tubular stainless steel.
- Stations are 14" apart.
- Load wheels are 14" diameter, swivel casters are 8"x2".
- Stainless steel drip pan available.
- Overall length 65-3/4", width 30", height 72".

| Description | |
|----------------------------------|--|
| Stainless steel liver truck with | |
| stationary hooks | |
| Stainless steel drip pan | |
| | |

MULTI-USE LIVER HANGING TRUCK



| Item No. | . Description | | |
|----------|---|--|--|
| 2460 | Stainless steel liver truck with removable hook | | |
| 2461 | Stainless steel drip pan | | |
| 2462 | Replacement hooks | | |

- All stainless steel sturdy construction with removable hooks.
- Stainless steel 5/16" diameter hooks can be positioned as needed to accommodate liver, hearts, tongue or other similar product. 103 hooks total.
- Nine removable stations constructed of 1" square stainless tubing.
- Stations are 13" apart.
- Frame is constructed of 3" formed channel.
- Load wheels are 14" diameter, swivel casters are 8"x2".
- Stainless steel drip pan and replacement hooks available.
- Overall length 66", width 30", height 70-1/2".

STAINLESS STEEL CHILLPAK HANDLE



- Stainless steel chillpak handles are excellent sanitary replacements for plated handles that corrode, rust and flake.
- Designed to fill 20"x24" polyethylene chillpak trays.
- Solid 3/8" stainless steel electropolished to a bright, smooth finish.
- Other types of replacement handles can be made to order.

| Item No. | Description |
|----------|--|
| 2465 | Stainless steel chillpak handle to fit 20"x24" trays |



TROLLEY WHEEL OPTIONS

| Item No. | Description | |
|----------|-----------------------------|--|
| 7710 | Graphite/Plastic Bushing | |
| 7711 | Oilite Bushing | |
| 7712 | Insert Type Roller Bearing, | |
| | 7/8" OD to fit 1/2" axle | |
| 7610 | Zerk Grease Fitting | |



TROLLEY PARTS

AXLES

| Item No. | Description | Weight/100 |
|----------|--|------------|
| 8010 | Galvanized 1/2″x2-3/8″ | 17 lbs. |
| 8011 | Black 1/2"x2-3/8" | 17 lbs. |
| 8012 | Galvanized 1/2"x2-1/2" | 17 lbs. |
| 8014 | Black 1/2"x2-1/2" | 17 lbs. |
| 8015 | Galvanized 1/2"x2-5/8" | 17 lbs. |
| 8016 | Black 1/2"x2-5/8" | 17 lbs. |
| 8026 | Stainless 1/2"x2-1/2" | 18 lbs. |
| 8031 | Zerk Fitted Axle | 18 lbs. |
| 8030 | Oiler Axle 5/8"x2-1/2" | 26 lbs. |
| 8033 | Stainless Steel Drilled, Threaded with Nut | 18 lbs. |





FRAMES

| Item No. | Description | Weight Ea. |
|----------|---|------------|
| 8041 | Galvanized 5/16"x1-1/4"x10-1/4" | 1.69 lbs. |
| 8042 | Black 5/16"x1-1/4"x10-1/4" | 1.63 lbs. |
| 8043 | Galvanized 3/8"x1-1/4"x10-1/4" | 2.01 lbs. |
| 8044 | Black 3/8"x1-1/4"x10-1/4" | 1.95 lbs. |
| 8045 | Galvanized 3/8"x1-1/2"x10-1/4" | 2.44 lbs. |
| 8046 | Black 3/8"x1-1/2"x10-1/4" | 2.39 lbs. |
| 8047 | Galvanized 3/8"x1-1/2"x11-1/2" | 2.70 lbs. |
| 8048 | Black 3/8"x1-1/2"x11-1/2" | 2.66 lbs. |
| 8049 | Galvanized 3/8"x1-3/4"x11-1/2" | 3.21 lbs. |
| 8050 | Black 3/8"x1-3/4"x11-1/2" | 3.16 lbs. |
| 8051 | Galvanized Heat Treated 3/8"x1-3/4"x11-1/2" | 3.21 lbs. |
| 8052 | Black Heat Treated 3/8"x1-3/4"x11-1/2" | 3.16 lbs. |



Stainless frames also available.







TROLLEY PARTS (continued)







5/8" Diameter

SWIVELS

| Item No. | Description | Weight/100 |
|----------|-----------------------------|------------|
| 7910 | Stainless 1/2" | 35 lbs. |
| 7911 | Galvanized 1/2" | 35 lbs. |
| 7912 | Black 1/2" | 35 lbs. |
| 7913 | Stainless 5/8" | 65 lbs. |
| 7914 | Galvanized 5/8" | 61 lbs. |
| 7915 | Black 5/8" | 60 lbs. |
| 7916 | Black "J" Hook 1/2" pointed | 34 lbs. |
| 7917 | Black "J" Hook 5/8" pointed | 60 lbs. |
| 7918 | Stainless 3/4" | 116 lbs. |



BUSHINGS

| Item No. | Description |
|--------------|---------------------------------|
| <i>77</i> 10 | Graphite/Plastic Bushing |
| | 1/2" I.D.x3/4" O.D.x1-1/2" long |
| 7711 | Oilite Bushing |
| | 1/2" I.D.x5/8" O.D.x1-1/2" long |
| 7714 | Bronze Bushing |
| | 1/2" I.D.x5/8" O.D.x1-1/2" long |
| 7715 | Bronze Bushing |
| | 1/2" I.D.x3/4" O.D.x1-1/2" long |

Other sizes available.

BEEF SHACKLE ASSEMBLIES AND PARTS



- Heavy duty construction for long, trouble free service.
- Wheel is 6" diameter, available with roller bearing or bronze bushing.
- Heavy steel frame available with forged or flat top.
- Overall length is 56".
- Beef shackle wheels, chains and parts available.
- Can be made to order to your specs.

| Item No. | Description | Weight Ea. |
|----------|-----------------------------|------------|
| 7330 | Forged Top, Bronze Bushing | 24.2 lbs. |
| 7331 | Forged Top, Roller Bearing | 25.2 lbs. |
| 7333 | Flat Top, Bronze Bushing | 24.2 lbs. |
| 7334 | Flat Top, Roller Bearing | 25.2 lbs. |
| 7340 | Wheel, 6", Bronze Bushing | 6.3 lbs. |
| 7341 | Wheel, 6", Roller Bearing | 7.3 lbs. |
| 7348 | Axle, 7/8"x3-1/2", Threaded | 0.6 lb. |
| 7349 | Axle, 7/8"x3-1/2", Weld-In | 0.6 lb. |
| 7350 | Frame, Forged | 10.1 lbs. |
| 7351 | Frame, Flat Top | 10.1 lbs. |
| 7358 | Chain Assembly, Complete | 7.2 lbs. |
| 7361 | Hook Only, 3/8" | 0.8 lb. |
| 7362 | Hook Only, 1/2" | 2.0 lbs. |
| 7363 | Swivel Only, 1/2" | 1.0 lb. |







HOG SHACKLES



- Hog shackle available with either a trolley or top hook.
- Comes complete with swivel, chain and hook with load releasing ring.
- Chain assembly has 5/8" diameter hook. Overall length is 38".
- Trolley assembly has 3/8"x1-1/2" frame. Overall length is 42".
- Hog shackle parts, including top hook, bottom hook and swivel available.
- Other styles made to order.

| Item No. | Description | Weight Ea. |
|----------|--------------------------------------|------------|
| 7380 | Chain assembly, 38" overall length | 3.80 lbs. |
| 7384 | Trolley assembly, 42" overall length | 7.75 lbs. |
| 7381 | Top Hook, 5/8"x11" | 1.70 lbs. |
| | (for item no. 7380) | |
| 7382 | Bottom Hook, 5/16" with ring | 0.63 lbs. |
| 7383 | Swivel only, 3/8" | 0.47 lbs. |